

Mercedes-Benz Places BINGHATTI

Project Facts

Developer name

Binghatti Developers

Project name

Mercedes-Benz Places | Binghatti

Property type

Residential Hyper-Tower

Suite Types (Level 12 to 52)

The Mercedes-Benz Pagoda Suite

2 Bedroom | Level 12-31 (140 - 170 sq.m)

The Grand Mercedes Suite

3 Bedroom | Level 34-52 (200 - 215 sq.m)

Penthouses (level 55-66)

The Mercedes-Benz Vision One Eleven Penthouse

4 Bedroom Penthouse | Level 55-58 (245 - 280 sq.m)

The Mercedes-Benz Gullwing Penthouse

5 Bedroom Penthouse | Level 59-61 (623-667 sq.m)

The Mercedes-Benz Vision EQ Silver Arrow Penthouse

Duplex Penthouse | Level 62-63 (1160 sq.m)

The Mercedes-Benz Uhlenhaut Coupé Penthouse

Triplex Penthouse | Level 64-66 (1620 sq.m)

Ownership

Freehold

Location

Downtown Dubai

Total number of floors

(3B + G + 5P + 65 Floors)

Number of mechanical floors

6

Total Number of residential floors

51

Total number of amenities floors

3 + HC

Ceiling height

4.2 m (Slab to slab)

Total number of units

150

Building height

341 M

Unit type

Furnished / Unfurnished



Exclusive features and services



SOLAR PHOTOVOLTAIC TECHNOLOGY



CERTIFICATION*



PRIVATE PARKING



ACOUSTIC SYSTEM



SMART SYSTEM

SPA SERVICE



POOL











PODIUM POOL



GYM



CONCIERGE SERVICE



F00D & **BEVERAGE**



VALET **SERVICE**




PARKING ACCESS CARD



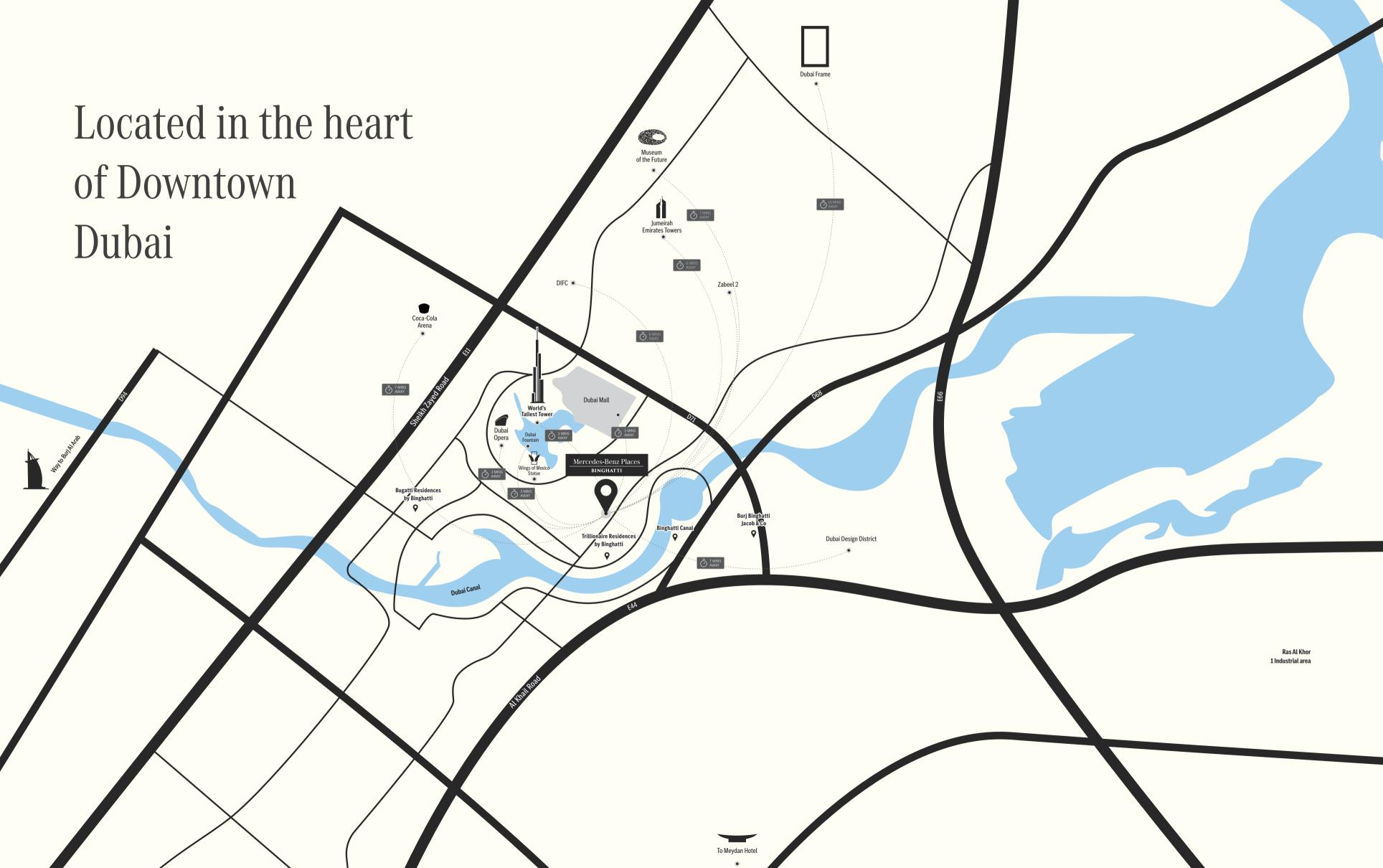
KEEPING



^{*}The Mercedes-Benz Places | Binghatti is aiming to hold a LEED Qualification.









NUMBER OF UNITS **R**

The Mercedes-Benz Pagoda Suite

2 Bedroom Unit

Named after the renowned Mercedes-Benz Pagoda, a symbol of a craftmanship that is both bold and humble in its nature.



2 BEDROOM TYPE 1

MINIMUM TOTAL AREA

MAXIMUM TOTAL AREA

1,846 sq.ft

1,847 sq.ft

2 BEDROOM TYPE 2

MINIMUM TOTAL AREA

MAXIMUM TOTAL AREA

1,586 sq.ft

2,586 sq.ft



NUMBER OF UNITS

57

The Grand Mercedes Suite

3 Bedroom Unit



3 BEDROOM TYPE 1

MINIMUM TOTAL AREA

MAXIMUM TOTAL AREA

2,764 sq.ft

2,764 sq.ft

3 BEDROOM TYPE 2

MINIMUM TOTAL AREA

MAXIMUM TOTAL AREA

3,246 sq.ft


3,246 sq.ft



The Mercedes-Benz Vision One-Eleven Penthouse

4 Bedroom Unit

Named after the one and only Mercedes-Benz Vision One-Eleven: iconic, legendary, and indisputably game-changing.




4 BEDROOM PENTHOUSE

MINIMUM TOTAL AREA

MAXIMUM TOTAL AREA

3,618 sq.ft

4,011 sq.ft



The Mercedes-Benz Gullwing Penthouse

5 Bedroom Penthouse

Named after the memorable Mercedes-Benz 300 SL Gullwing, the 5-bedroom penthouse manifests the same pre-eminent experience of the acclaimed automobile.



5 BEDROOM PENTHOUSE

MINIMUM TOTAL AREA

MAXIMUM TOTAL AREA

6,194 sq.ft

6,969 SQ.FT



The Mercedes-Benz Vision EQ Silver Arrow Penthouse

The Duplex Penthouse

Named after the groundbreaking Mercedes-Benz Vision EQ Silver Arrow, the Duplex Penthouse echoes the same exalting moments of this legend.



DUPLEX PENTHOUSE

TOTAL AREA

11,196 sq.ft



The Mercedes-Benz Uhlenhaut Coupé Penthouse

The Triplex Penthouse


Remarkable. Exceptional. Sensational. In a tribute to the most valuable car in history, the Triplex Penthouse at the height of the hyper-tower pays homage to the legendary automobile by creating an inexplicable experience of living.

TRIPLEX PENTHOUSE

TOTAL AREA

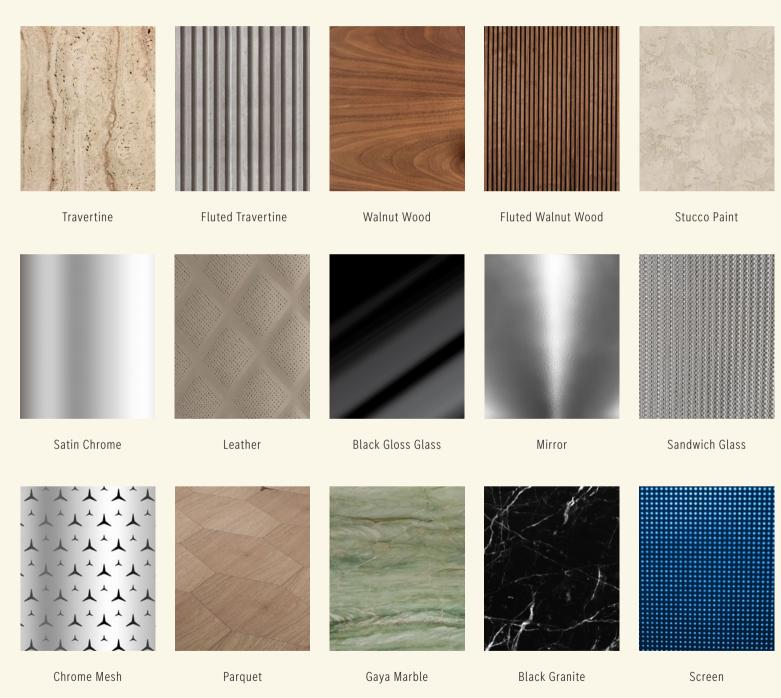
14,136 sq.ft

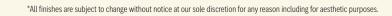




Conspicuous dexterity

A selection of the finest materials, seamlessly integrated







Mercedes-Benz Places BINGHATTI

